Ornament Making. **Detroit Area Woodturners**

By Greg Smith

These plans are not original and more detail instructions may be found as written by **Eugen Schlaak**, Woodturner. Niagara Falls Ontario Canada. He has written detailed instructions on both the angle and 2 piece bird house.

I use a simple shellac based finish like the 321, or Mylands friction polish, or Shellawax. Other finishes may also be used depending on your preference.

Screw eyes can be found at bennyswoodworks.com cat no. SE-B172, they are the 1/2 inch long ones and cost \$02 each in lots of 1,000

drill for the screw eye with a No 58 numbered drill. do not force the screw eye in or you will break it off.

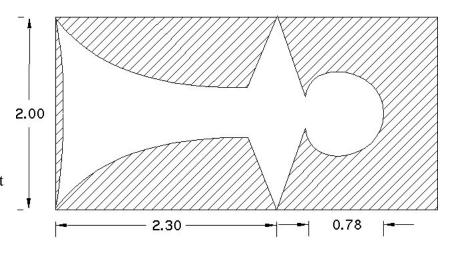
Angel Ornament

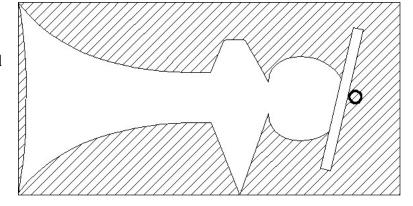
Wood 2x2 by 4 inch block. The distance from the bottom to the tip of the arms should be a little longer then the base diameter. In this case about 2.5 inches. The diameter of the waist is 1/2 to 5/8 dia.

The head should be roughed to about 7/8 and will finish at 3/4 or less. the goal should be to keep the arms as narrow as possible and the angle even on both sides.

the Halo should be 3/4 Of the base diameter in this case 1 1/2 in. and about 1/8 inch thick.

The screw eye or hook should be centered





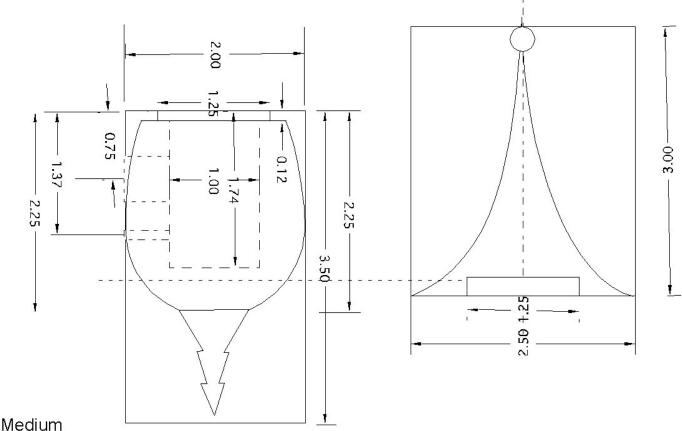
Two Piece birdhouse Ornament (roof and body)

Prepare you blocks and cut all to the same length, mark the centers of both blanks and draw a line down the center of one side on the base. Pre-drill all parts. Drill the top drill a 1 1/4 forestner bid about 1/2 in deep, a second drill may be used to remove more wood.

The bottom blank should be marked on one side on the centerline and the 1/2 in opening hole drilled, then the 1/8 in roost drill, by doing it in this order when you drill the 1 inch hole it will provide a clean cut where it intersects the side opening hole.

The spigot jaws on a Tallon chuck will just fit in the 1 inch hole of the base. If you do not have this chuck you will need to adapt the dimensions to fit your chuck

Medium One Piece Birdhouse Ornament



One Piece
Bird House Ornament
Blank 2 x 3 1/2 for Body
Blank 2 1/2 x 3 for Roof.

Eugen Schlaak Style by Greg Smith Oct 2007